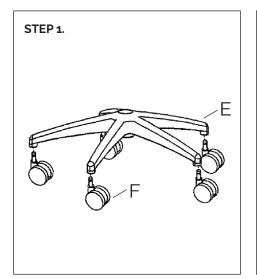
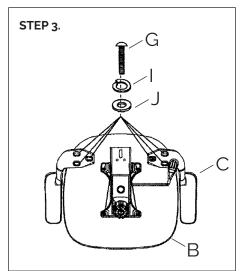
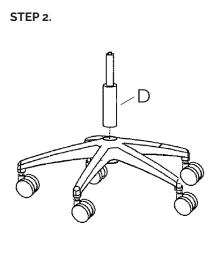
## Assembly, Operating **& Maintenance Instructions**

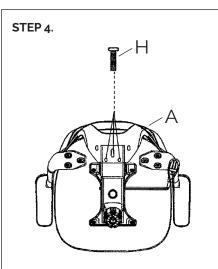
Remove all items from the carton. Verify all pieces before assembly.

## MONDO SOHO CHAIR













## **PREVENTATIVE MAINTENANCE & WARNING!**

- · Use this product only for seating one person at a time.
- · Do not use this chair as a step stool/ladder
- Do not sit on any part of the chair except the seat
- · Do not use this chair on uneven floor surfaces
- Do not interfere with the operating of the gas lift.
- Do not use chair unless all bolts, screws and knobs are tight. At least every six months check all bolts, screws and knobs to ensure they are tight.
- · If any parts are missing, broken, damaged or worn do not use the product until repairs are made using factory authorised parts.
- Dispose of packaging properly. Plastic bag is not a toy.
- · Do not use plastic bag as a head covering as it may cause suffocation.
- · Failure to follow these warnings could result in serious iniury.

# mondo

### PART LIST

KEY	QTY	DESCRIPTION
А	1	Backrest
В	1	Seat
С	2	Armrests
D	1	Gaslift
Е	1	5 Star base
F	5	Castors
G	6	Armrest Screws (M6*45mm)
Н	3	Back Screws (M8*20mm)
I	6	Spring Washer
J	6	Flat Washer
К	1	Allen Key

## ASSEMBLY VIDEO

Scan here with your smart phone to watch our assembly video.



## **CARE & MAINTENANCE**

#### GENERAL CARE

- To maintain the appearance of non-upholstered parts wipe the surface with a clean cloth dampened with a mild detergent solution.
- · Do not remove any parts for separate cleaning.
- $\cdot$  Do not saturate the fabric or interior with water or other cleaning liquids.
- Do not shampoo clean.
- · Do not clean with hot water extraction machine.
- Do not clean with onsite drycleaning machine.
- Protect from direct sunlight, heat and weather.

#### FABRIC/MESH UPHOLSTERY CARE

- · Wipe with a clean cloth dampened with a mild upholstery detergent solution.
- · A soft bristle brush may be used to remove ingrained soil.
- Spot clean as above.
- Treat spills and stains as soon as possible.
- · Persistent stains may require treatment by a professional cleaner.
- May be cleaned with dry powder cleaners. · Allow to dry thoroughly before reuse.

#### **UPHOLSTERY & FOAM SPECS\***

#### FOAM

Flame Resistant: Ca117 Section A Part I & Section D Part II UPHOLSTERY: FABRIC

#### Flame Resistance: Ca117 Section E Class I

\*This applies only to standard Mondo stock. Any customer specified upholstery may not meet these specifications.

